THANK YOU FOR Joining

We will start shortly.



Employee Tears @EmployeeTears

Good morning to everyone except the companies that require applicants to upload their resumes and subsequently ask them to complete a form entering the exact same information.

. . .



Centre for Career Development

STORYTELLING AND ARTICULATING SKILLS IN YOUR RÉSUMÉ AND COVER LETTER

Candice Chen (she/her)

Career Leader, Centre for Career Development



Candice(Yixin) Chen (she/her)

- Career Leader, Workshop Facilitator @ Centre for Career Development
- PhD Candidate, Department of GEM
- linkedin.com/in/candice-yixin-chen-phd



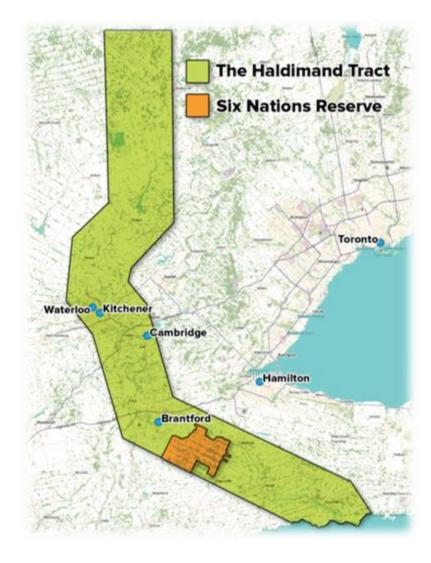




WHOSE LAND ARE WE ON?

The University of Waterloo acknowledges that much of our work takes place on the traditional territory of the Neutral, Anishinaabeg and Haudenosaunee peoples. Our main campus is situated on the Haldimand Tract, the land granted to the Six Nations that includes six miles on each side of the Grand River. Our active work toward reconciliation takes place across our campuses through research, learning, teaching, and community building, and is centralized within the Office of Indigenous Relations.

Let's keep learning. Why not take a course? INDG 201 The Indigenous Experience in Canada https://ucalendar.uwaterloo.ca/2223/COURSE/ course-INDG.html





A Safe(r) Space

Going into this presentation, my intention is to create as safe a space as possible.

A safe space means different things for everyone, but we'll do our best! Let's keep 3 things in mind:

- Choice
- Respect
- Care




Photo by Dennis Leinarts from Pexels



Learning Goals

By the end of this workshop, you will be able to:

- 1. Analyze a job posting to identify the skills and competencies of relevance to an employer and what is important to you
- 2. Understand the components of an effective résumé and cover letter, and how they can be strategically arranged to be persuasive
- 3. Identify and articulate relevant skills and experiences for a résumé and cover letter
- 4. Implement action verb statements in resumes and unified organization in cover letters



A Job Posting Has Appeared!

1) What does the job ad reveal about the company?

Is there anything that interests me about the description? Do I share values?

2) What are the requirements for this job?

Which requirements reflect my unique & strongest qualifications within the role?

3) What are the responsibilities listed in this job ad? Have I done something similar in work, volunteer, school, or hobbies?







Research Beyond the Posting





TRANSLATING ACADEMIC EXPERIENCES

"If we take the degree as a job, then we need to learn how to articulate our time in the degree as time spent *working at a job*."

- Erin Wunker, "<u>Articulating Academic Work</u> <u>Experience in a Non-Academic World,</u>" *Hook & Eye*



Translation 101: Research/Course Projects

Reflect on and jot down:

- What roles did you take up when you were researching or working on a project?
- What did you *do* in your research/project? What were your responsibilities?

*keep these handy as we'll use them later for a bullet point writing exercise!





Translation 101: Verbs

Passive (Academic) Language	Active Language
Look at/study/examine x	Evaluate/analyze x
Hold office hours	Communicate complex information to non-expert audiences
Run tutorials	Facilitate/lead group meetings
Defend thesis	Led discussion on research findings and methodology with experts in field
Give presentation	Presented research findings interactively (to experts in the field)
Do research	•••



Research-related Statements

• Defended my thesis

VS.

 Presented research results and justified my methodological approaches through engaging in a discussion with experts in the field



Teaching-related Statements

• Conducted successful tutorial sessions

VS.

• Facilitated engaging group discussions by ensuring group members felt heard and their opinions were valued



COMPONENTS OF A RÉSUMÉ

Major Sections of a Résumé (not exhaustive!)

- ✤ Header
- Summary of Qualifications
- ✤ Relevant Experience
- Additional Experience
- Selected Projects
- ✤ Education
- ✤ Technical Skills
- Professional Development/ Certifications
- * Other Categories? Ask me!



We will focus on these Major Sections of a Résumé

- * Header
- * Summary of Qualifications
- ***** Relevant Experience
- ***** Additional Experience
- ***** Selected Projects
- ✤ Education
- Technical Skills
- Professional Development/ Certifications
- ✤ Other Categories? Ask me!



Header



Your Name (can include your pronouns!)

Location: optional and can be kept general (e.g., Waterloo, ON)



Contact info: email and phone

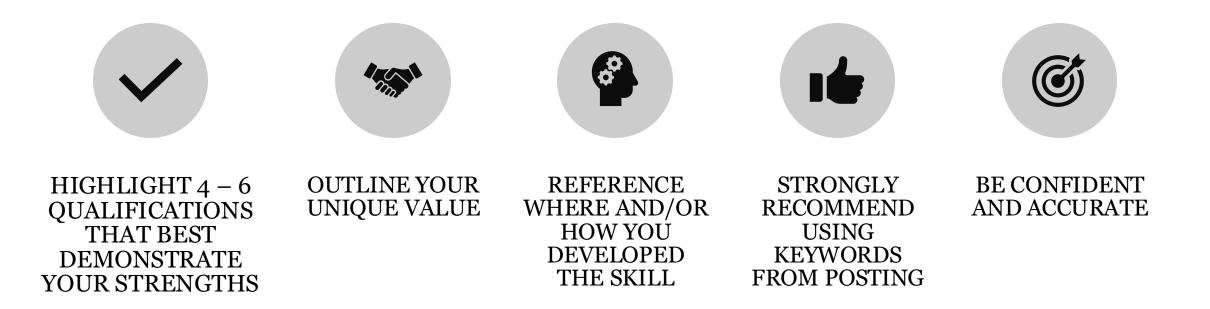


Additional profile links: Github, LinkedIn, etc.

Want to include an Objective? These are great for cold-calling or searching for internships that are not advertised!



Summary of Qualifications





(1st Draft) Summary of Qualifications

- Background in political science and global governance
- Excellent interpersonal skills
- *Ability to write reports and give presentations
- Completed data analysis as part of thesis project



Revised Summary of Qualifications

- *2+ years research experience in global affairs with a specialization in political conflict and migration
- Strong qualitative and quantitative data analysis skills with a proven ability to identify trends
- Excellent written and oral communication skills as demonstrated by policy report writing and stakeholder presentations
- Exceptional interpersonal skills strengthened through collaborative project work



Experience Sections

You could use Work Experience and Volunteer Experience. But sometimes the below sections give you more control over your resume in highlighting your strengths:

✓ Relevant Experience

- ✓ Select Projects
- ✓ Additional Experience
- Prioritize sections based on relevance
- Extract transferable skills to use for your bullet points



Writing Effective Bullet Points

- Focus on accomplishments/impact of action not duties
- * Arrange bullet points from the most important to the least (but still!) important
- Two models you can use:
- 1. What + How + Why
- 2. Achievement Verb* (what+why) + How you did it

*available at <u>https://careerhub.uwaterloo.ca/sections/Marketing/action-</u> <u>verbs.aspx</u>



WRITE A BULLET POINT ABOUT RESEARCH/PROJECT

1) What you did + How did it + Why (outcome or purpose)

2) Achievement Verb* (what+why) + How you did it

Additional Experience

ADDITIONAL EXPERIENCE

Greeter (Volunteer), Grand River Hospital Emergency Room, Kitchener, ON

Sales Associate, Mountain Equipment Co-op, Toronto, ON

Sept 2017-present

Sept 2015-Sept 2016



Professional Development/ Activities and Interests

PROFESSIONAL DEVELOPMENT

Fundamentals of University Teaching Certificate Centre for Teaching Excellence (CTE), UWaterloo

Leadership Essentials Certificate University of Toronto

ACTIVITIES AND INTERESTS

Member, Second Place Winning Team, IIE Consulting Case Study Competition

Member, Institute of Industrial Engineers (IIE)

Dec 2018

April 2016

Oct 2018

Sept 2017-present



5 MINUTE BREAK

Get up, take a bathroom break, dance, get some water/coffee

COVER LETTERS

Main Focus

- 1. What do I think is most critical to the employer?
- 2. Where do I have the strongest evidence that I am proud of to support my ability to demonstrate these critical elements?
- 3. What connections with the employer can I make (values, career goals, mission statements, etc)?



Cover Letter Paragraphs

- 1. Introduction (Establishes that connection immediately)
- 2. Body Paragraphs (Grouped by themes: Skills-based, Experiencebased, etc)
- 3. Conclusion (Wraps everything up, maintaining that connection to company)



Introductory Paragraph

- Consider the following:
- How would you like to introduce yourself?
- Why are you interested in this role or what motivated you to apply?
- Is there something about the organization you're interested in?
- Why are <u>you</u> the candidate they need to select?



Your Thesis Statement

Template

What is your thesis statement?	What are your claims?
--------------------------------	-----------------------

My background in , my experience with

_____, and my skills in ______and

make me an ideal candidate.

Example

- >> x and y demonstrate my ability to excel at c.
- \gg My background in **x**, my experience in **y**, and my skills in **a** and **b** make me an excellent candidate for **c**.



What's missing from this example?

Dear Ms. Quraishi,

I am very excited about the possibility of joining the Software Engineering Unit of General Motors in the position of Junior Engineer as advertised on the GM website. Your tradition of innovative automotive engineering design and progressive product development is inspirational to developing professionals like myself.

From careers.yorku.ca



Narrative Approach Prompts

- * What interests you about the company or role you're applying to?
- What motivations were behind your career choice?
- * What kind of meaningful work, or "impact," would you like to do in your career?
- Do you share the company values? If yes, how so?
- How might this job be the next step in your career path?
- How might your interests, motivations, and/or values contribute to the team?



REFLECT: WHAT MIGHT YOUR NARRATIVE APPROACH BE?

Body Paragraph(s)

Begins with a clear topic sentence and is "unified" throughout the paragraph, letting the reader know exactly what this paragraph is about



Skills-Based Paragraph: One/Two skills across multiple experiences



Experience/Project-based Paragraph: One experience that demonstrates multiple skills



Body Paragraph(s)

Consider the following :

- What stories will be strongest in proving your suitability for this job?
- How can you provide evidence, rather than making a list of unsubstantiated claims?
- How can you incorporate multiple skills of relevance into your examples?
- How can you make connections between your evidence and the job description to best demonstrate your fit?



ACTIVITY: THINK OF A STORY YOU'D LIKE TO TELL

Can be about a specific skill, a skill set, your education, or about an experience!

Activity Prompts

- Think of a story you want to share
- * What skills did you use in this experience? And how?
- What was the outcome/result?
- Think of a topic sentence to introduce this story



Concluding Paragraph

Consider the following questions to ensure your letter is complete:

- Why are you interested in this line of work/company/role?
- ✤ In summary, what is it that you bring to this position/organization?
- * Discuss application further in an interview
- **∻** Thank you



FAQ: IS IT POSSIBLE TO CREATE A GENERAL COVER LETTER? I HAVE A LOT OF APPS TO APPLY TO!

Reviewing Your Letter

Key considerations:

- Have you focused your letter on elements that the employer has asked for?
- ✤ Did you provide <u>evidence</u> to support your claims?
- Have you included any facts/skills/experiences that may appear *irrelevant* to the employer?





Key Takeaways for Today

- 1. A job ad offers clues and ideas of how to make connections to the employer
- 2. Academic Experiences DO NOT make you "over-qualified" but rather need to be reframed in employer-friendly terms and key phrases (located in the job ad!)
- 3. Strategic components of a résumé include Summary of Qualifications and writing effective bullet points can support tailoring and use of keywords
- 4. Storytelling in cover letters gives you concrete examples & provides opportunities to connect with the employer via interest, values, or career goals
- 5. Cover letters can't "cover" everything! Selective focus and careful organization give depth and evidence that your resume can't really provide
- 6. Documents should work together to make the most effective argument possible for your candidacy





Regular Co-op Undergrad Masters, PhD, Postdocs Alumni Employees Job Search Tactics Résumé Cover Letter Interview Prep Career Exploration Grad School Prep



Individual Appointments Drop-ins Workshops Online Resources

uwaterloo.ca/career-development



UNIVERSITY OF WATERLOO



Centre for Career Development

Thank you!