WATERLOO | PHARMACY

University of Waterloo School of Pharmacy CORE ELMS Manual for Preceptors



Updated October 2020

Table of Contents

Section 1: Logging In — Preceptor	3
Section 2: Your Profile — Preceptor	
Evaluations	
Section 3: Completing Student Assessments	11
3.1 Assessments 1 & 2: Midpoint/Final — Patient Care Rotations Clinical Practice Assessment	12
3.2 Assessment 3: Community of Practice Assignment	14
3.3 Assessment 5: Interprofessional Evaluator — Interprofessional Assessment	16
3.4 Preceptor feedback: Patient Care Rotations	17

Section 1: Logging In — Preceptor

Loginpage: https://www.corehighered.com/login-elms

Use your username and password to log in to CORE ELMS from this screen. You would have received this information in an automated e-mail from CORE ELMS — University of Waterloo when your preceptor profile was created. If you do not know your username or password, click "Forgot your password?" and follow the instructions.

CORE® HIGHER EDUCATION GROUP		SOLUTIONS - FOR SCHOOLS -	FOR BUSINESS -	ABOUT US 👻	SUPPORT -	LOGINS -	REQUEST DEMO & PRICING
	ELMS	S					
	Username						
	Erikamuti						
	Password						
				O			
		Sign in					
		Forgot Your Password?	(
		- X - X - 40	1.1	7		_	
CONTACT	SOLUTIONS	FOR SCHOOLS		ABOUT US		SUPPO	RT
CORE Higher Education Group	ELMS	Experiential Ed/Clinical	s Mgt	About CORE		Contac	
1300 Division Road, Suite 303	READINESS	Content Mgt (LMS)		Resources			ACADEMY
West Warwick, RI 02893	CompMS	Assessment & Mapping		Events			Conference
🖂 Email	MyCred	ePortfolios		Careers Terms of Se	nice		Leaders Award Referral Program
		FOR BUSINESS		Terms of Se	Nice	Glent	telenal Plogram
📞 Call 844-681-2673		Content Mgt (LMS)				LOGIN	

Section 2: Your Profile — Preceptor

When you first login, please complete your profile. Clicking "Account Information" will allow you to update your information. You can also change your password. When you are finished, click "Update Information" at the end.

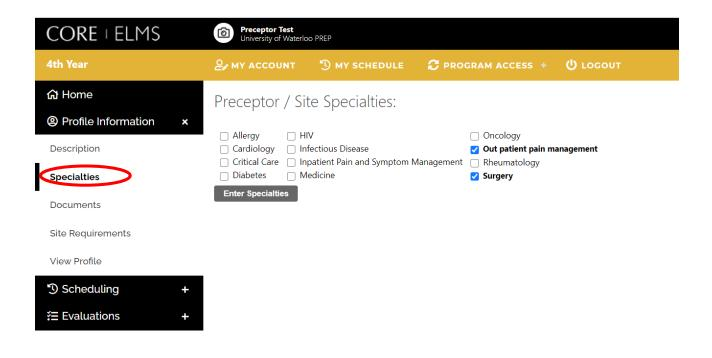
CORE ELMS		Preceptor Test University of Waterle	DO PREP			R E A D I N E S S	Return to Your Account C
4th Year		A MY ACCOUNT	D MY SCHEDULE	C PROGRAM ACCESS +	也 госопт		
යි Home		Account Infor	mation				
Profile Information	+	Salutation:					
🕲 Scheduling	+	Salutation:					
∕≘ Evaluations	+	First Name: Required	Preceptor				
🖻 My Requirements		Last Name: <i>Required</i>	Test				
E Field Encounters		Title:					
🖹 Electronic Forms		Degree:					
Surveys		Nickname/Preferred					
Message Center		Nickname/Preferred Name:					
🖹 Document Library		Sex: Alumni:	⊖Male ⊖Female ⊖ Yes ● No				
Help Center		University of Waterloo PREP					
🗗 External Resources	+		Site Information / Addre	ess			
		Site Name:					
https://www.rxpreceptor.com/command_	center/pre	ceptors/account_info.php	Please contact your school a	admin to modify.			

Clicking "**Description**" in the Profile Information menu on the left will allow you to add a description about yourself or your site, as well as add a URL to a website and to select "Yes" or "No" to indicate if housing is available.

CORE ELMS	Preceptor Test University of Waterloo PRE	p			R₂ E A I
4th Year	₽ MY ACCOUNT) MY SCHEDULE	C PROGRAM ACCESS +	() LOCOUT	
ය Home	Preceptor / Site [Description:			
Profile Information × Description	Preceptor Descriptio	n: Font Family V Fo	nt Size √ <u>A</u> ▼ B <i>I</i> <u>U</u> ■ 3	■ = ;= v ;= v •) (* ×m.	
Specialties		This is my area des			
Documents					
Site Requirements					
View Profile					
Scheduling +					
Æ Evaluations +					
🖻 My Requirements					
Field Encounters					
Electronic Forms					
Surveys					
Ø Message Center					

Click "Specialties" under Profile Information to select a specific specialty. More options can be added if needed.

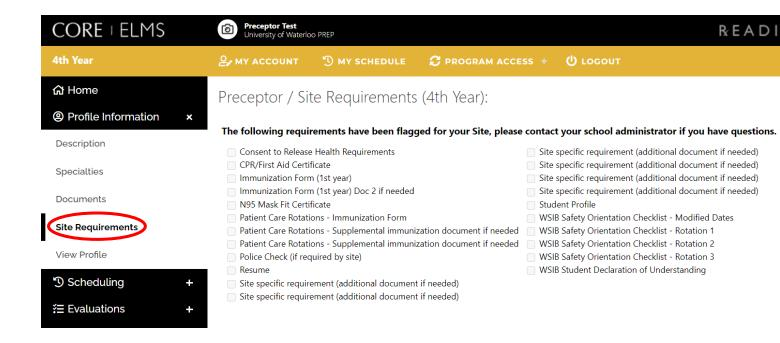
If you would like to have a specialty added, please contact the School of Pharmacy at <u>pharmacy.rotations@uwaterloo.ca</u>



In the "**Documents**" heading under Profile Information, you can add a document including a title, description and attachment of the document. Adding the URL of the document can also be done instead. You can give "Viewing Access" to preceptors and school admins only or to students, preceptors and school admins.

4th Year	פֿי שע account ייס ו	MY SCHEDULE 🔁 PROGRAM ACCESS + 🙂 LOGOUT
යි Home	Preceptor / Site Do	Documents:
Profile Information ×	Viewing Access:	
Description	Preceptor Description Doc:	
Specialties	Document Title: <i>Required</i>	
Documents	Description:	
Site Requirements		
View Profile		
Scheduling +		
Æ Evaluations +		File Attachment / Document URL
🖻 My Requirements	Attach New File:	
E Field Encounters	Upload file requirements	Is Max File Size allowed: 20MB Extensions allowed: doc, docx, txt, pdf, rtf, gif, jpg, jpeg, png, ppt, pptx, swf, tif, tiff, xls, xlsx, mp3, mpeg, mp4
Electronic Forms	OR Add Document URL: (Entering a URL will	
Surveys	override an uploaded file)	Upload Document
O Message Center		

In the Site Requirements heading under the "Profile", you are able to see the flagged requirements that the students will be required to have completed prior to working at your site. More information can be added or removed if needed.



The "View Profile" heading under Profile Information shows you how your profile appears to students.

CORE ELMS	Preceptor Test University of Waterloo PREP R E					
4th Year	& MY ACCOUNT		JLE 📿 PROGRAM	ACCESS + 🔱 LOGOUT		
යි Home	Preceptor Test					
Profile Information ×						
Description	Contact Info/Map	Specifics	Site Requirements	Site Tree w/Descriptions & Docs		
Specialties	Preceptor Test					
Site Requirements						
View Profile						

"**Document Library**" at the bottom of the menu on the left shows various files that are a good source of reference. It includes copies of the assessment tools, forms, timelines, etc. It will be updated periodically with useful tools.

4th Year	₽ мү а	ссоинт 🖑 м	IY SCHEDULE	C PROGRAM ACCESS +	() LOGOUT				
பி Home	Docur	Document Library (4th Year)							
Profile Information		Collapse All							
[®] Scheduling	e Pat	ent Care Rotations	- Forms & Instru	ctions (3 Files)					
Æ Evaluations	View	Title							
🖻 My Requirements	VIEW 2	Rotation Or	ientation Checklist						
E Field Encounters	VIEW 🗷	Setting Pers	onal Learning Obje	ectives					
	VIEW 🗷	WSIB Safety	Orientation Checl	list					
🖹 Electronic Forms	🦰 Pat	ent Care Rotations	- Assessment Too	ols (4 Files)					
Surveys	View	Title							
Message Center		Glossary Pa	tient Care Rotation	s Clinical Practice Assessment					
Document Library	VIEW 🗵	Patient Care	e Rotations - Clinica	I Practice Assessment					
Help Center	VIEW 🗷	Patient Care	Rotations Commu	nity of Practice Assessment					
📝 External Resources	VIEW 2	Patient Care	e Rotations- Interp	ofessional Assessment					

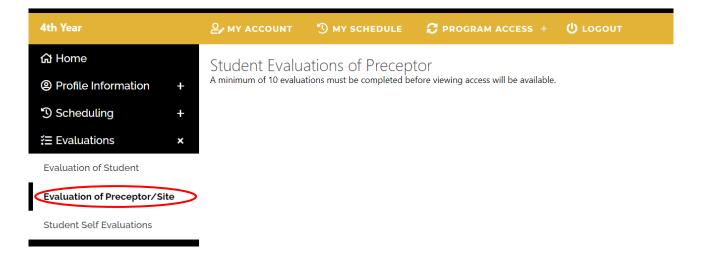
The "**My Requirements**" heading in the menu along the left shows the document(s) that are required by the preceptor. If you have not get completed your Preceptor & Site Approval Form, click on the blue "Form" button and complete the online form. You are able to edit the form by clicking "Edit Current" if your site or information has changed. For any current preceptors, this has been completed by your Regional Clinical Coordinator (RCC)

CORE ELMS	Preceptor Test University of Waterle	oo PREP					R	EADI	NES	S S	Return to Yo
4th Year	₽ му ассоилт	🕲 MY SCHEDULE	C PROGRAM ACCESS +	() го	GOUT						
යි Home	Requirements	s (4th Year)									
Profile Information +	1										
Scheduling +	Preceptor Req	uirements (Documentatio	on to be uploaded under "Precep	otor")							
	Requirements			File	Mandatory	Added	Completed	Expiration	Doc	View	Edit / Replace
Æ Evaluations +	Preceptor and Site Ap	oproval Form (Online Form)		Yes	09-04-16	Yes		FORM	View	
My Requirements	Preceptor completes for RXpreceptor.	orm online, and RCC to review	w the form before confirming it in							view.	Curren
E Field Encounters											
旨 Electronic Forms											

The "**Message Centre**" is where updates from the School of Pharmacy can be found about scheduling, assessment tools, etc. Below that is the "**Help Center**" with contact info in case you have questions for the School.

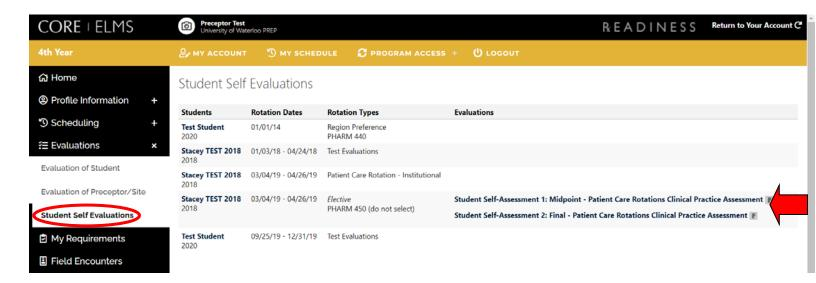
CORE ELMS	Preceptor Test University of Waterloo PREP		R E A	DINESS
4th Year	இதன் account இ my schedule 😴 program	ACCESS + 😃 LOGOUT		
යි Home	Message Center			
Profile Information +				Search:
り Scheduling +	Show 50 entries			
₹ Evaluations +	Subject \$	Received	 Read 	View
🖻 My Requirements	Happy Holidays from Waterloo School of Pharmacy!	12-20-19	NEW	View
E Field Encounters	Admin Password Reset	10-10-19	NEW	View
Electronic Forms	Free Public Lecture - Waterloo Pharmacy - Wed. Nov. 7, 2018 at 7PM	11-05-18	NEW	View
 Electronic Points Surveys 	Join us for a Women's Health Education Event - Tues. Nov. 13, 2018 at 7:00PM	10-19-18	NEW	View
© Message Center	Showing 1 to 4 of 4 entries			
Document Library				
Help Center				
Z External Resources +				

Under "**Evaluations**" tab you can find student evaluations of preceptors once they have been finalized. A minimum of 10 evaluations must be completed before viewing access is available.



Evaluations

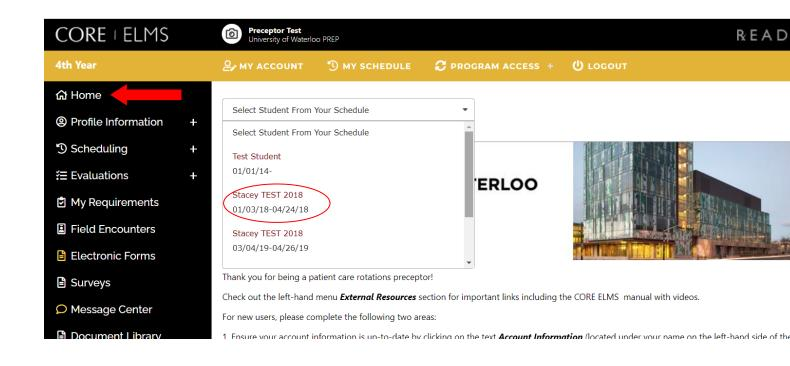
"Student Self-Assessment" is found under the "Evaluations" section in the menu on the left. To view the student's self-assessment, please click on any student's self-assessment and then you are able to print it or view it online.



"Evaluation of Student" lists all the assessments that have to be completed on the student over the rotation.

CORE ELMS	Preceptor Te University of W	st Vaterloo PREP					R E A D I N E S S	Return to Your Account
4th Year	Ar my accoun	IT 🕲 MY SCHEDULE 🛛 PROGRAM						
යා Home	☆ Home Student Evaluations - Incomplete (4th Year) Completed Evaluations							
Profile Information +		1						
🔊 Scheduling +							Search:	
Æ Evaluations x	Students 🔺	Rotation Dates 🗘	Rotation Typ	pes	ە ە	\$	Evaluations Click ${\mathscr A}$ to send to another evaluator if er	nabled
Evaluation of Student	Stacey TEST 2018 2018	8 week Patient Care Rotation (Mar 4 - Apr 26, 2019) 03-04-19 - 04-26-19	Patient Care I Institutional	Rotation -			Assessment 1: Midpoint - Patient Care Ro Assessment	tations Clinical Practice
Evaluation of Preceptor/Site Student Self Evaluations	Stacey TEST 2018 2018	8 week Patient Care Rotation (Mar 4 - Apr 26, 2019) 03-04-19 - 04-26-19	Patient Care I Institutional	Rotation -			Assessment 2: Final - Patient Care Rotatio Assessment	ns Clinical Practice
My Requirements Eield Encounters	Stacey TEST 2018 2018	8 week Patient Care Rotation (Mar 4 - Apr 26, 2019) 03-04-19 - 04-26-19	Patient Care I Institutional	Rotation -			Assessment 3: Community of Practice (Co Assessment	P) Assignment

You can also search for a specific student (e.g., Stacey Test 2018), by clicking **"Home"** in the top left corner, then using the drop-down menu to find the student you are looking for.



To view a "**snapshot**" of a particular student, return to the **"Home**" page and use the drop-down menu to select a student. The "**snapshot**" will provide the student's contact information and a list of five assessment tools that are to be completed throughout their rotation. Instructions on how to complete each assessment tool are provided below.

CORE ELMS	Prece Univer	ptor Test sity of Waterloo PREP
4th Year	₽, мү ас	count 🖱 my schedule 📿 program access + 😃 logout
ជ Home		
Profile Information +	Stacey TE	557 2018
¹ Scheduling +	Stude	nt Information
₹ Evaluations +	Student	Stacey TEST 2018
🖻 My Requirements	Name:	
Field Encounters	Grad Year: Email:	2018 stacey.verhaeghe@uwaterloo.ca
旨 Electronic Forms	Region:	Windsor
Surveys	Schedule:	Test Evaluations Winter 2018 01-03-18 - 04-24-18
O Message Center		Patient Care Rotation - Institutional 8 Week Patient Care Rotation (Mar 5 - Apr 27, 2018)
🖹 Document Library		03-05-18 - 04-27-18
⑦ Help Center		Patient Care Rotation - Institutional 8 week Patient Care Rotation (Mar 4 - Apr 26, 2019) 03-04-19 - 04-26-19
Z External Resources +		Elective PHARM 450 (do not select) 8 week Patient Care Rotation (Mar 4 - Apr 26, 2019) 03-04-19 - 04-26-19

Section 3: Completing Student Assessments

This includes the following assessments: the **Midpoint Patient Care Rotations** — **Clinical Practice Assessment** and the **Final Patient Care Rotations** — **Clinical Practice Assessment**, the **Community of Practice Assignment Assessment**, the **Preceptor** — **Interprofessional Assessment** and the **Interprofessional Evaluator** — **Interprofessional Assessment**.

Preceptors are required to review the **Midpoint** — **Patient Care Rotations Clinical Practice Assessment** with the student **two weeks** into the rotation to provide them an idea of expectations and goals for their rotation.

Notes about the midpoint and final clinical practice assessment tools.

- The midpoint and final assessment tools consist of the same competencies.
- Comments in each section are mandatory for completion.
- Both include a professionalism section at the end that simply asks you check whether the student "meets expectations" or "does not meet expectations."

The **Preceptor** — **Interprofessional Assessment** is a tool used by the **preceptor** to assess a student's performance regarding the interaction with other healthcare professionals and patients and their families. The **Interprofessional Evaluator** — **Interprofessional Assessment** is an evaluation completed by another *healthcare professional* and given back to the preceptor to enter the information into CORE ELMS.

Example Student: Assessments

2018	03-05-18 - 04-27-18		
Stacey TEST 2018 2018	8 week Patient Care Rotation (Mar 4 - Apr 26, 2019) 03-04-19 - 04-26-19	Patient Care Rotation - Institutional	Assessment 1: Midpoint - Patient Care Rotations Clinical Practice Assessment
Stacey TEST 2018 2018	8 week Patient Care Rotation (Mar 4 - Apr 26, 2019) 03-04-19 - 04-26-19	Patient Care Rotation - Institutional	Assessment 2: Final - Patient Care Rotations Clinical Practice Assessment
Stacey TEST 2018 2018	8 week Patient Care Rotation (Mar 4 - Apr 26, 2019) 03-04-19 - 04-26-19	Patient Care Rotation - Institutional	Assessment 3: Community of Practice (CoP) Assignment Assessment
Stacey TEST 2018 2018	8 week Patient Care Rotation (Mar 4 - Apr 26, 2019) 03-04-19 - 04-26-19	Patient Care Rotation - Institutional	Preceptor feedback: Patient Care Rotations

3.1 Assessments 1 & 2: Midpoint/Final — Patient Care Rotations Clinical Practice Assessment

Opening "Assessment 1: Midpoint — Patient Care Rotations Clinical Practice Assessment" and "Assessment 2: Final — Patient Care Rotations Clinical Practice Assessment"

In the Assessment 1: Midpoint — Patient Care Rotations Clinical Practice Assessment and the "Assessment 2: Final — Patient Care Rotations Care Provider Assessment," many skills/tasks are evaluated and therefore having the glossary on hand while completing the assessment is helpful. The letters on the left-hand side are described in the chart beside for easier access. Note that the evaluated section title is above each chart. In the example below the preceptor is grading "1.1 Develops Patient Relationships". After each section, comments are mandatory with further information. If students are having a challenge with a specific skill, it is advised that the preceptor attempt to find an opportunity for the student to gain experience in that at the midpoint.

How to apply scoring

For each element please select the rating that best reflects your observations. Comments are required for each section.

Patient Care [30%]					
.1 Develops Patient Relationships					Required A B C
A	В	c	D	E	0 D 0 E
with patients; OR Adopts paternalistic or uncaring roles with patients; OR Places	able to develop superficial professional, patient-centred relationships with patients.	effectively develops and maintains professional, patient-centred relationships	consistently and effectively develops and maintains professional, patient-centred relationships with	Independently determines and develops the professional relationship appropriate for patients.	

MidpointAssessment

When you have completed the assessment, at the bottom of the page there is a "**Save Changes**" button and a "**Submit**" button. If you are not ready to submit yet and would like to return to it later, clicking "**Save Changes**" will save your progress. (If you do not click Save Changes you may have to start again.)

"**Submit**," however, is a final version of the assessment and will calculate a final score at the bottom of the page. If not all questions have been answered and you click "Submit Final Score," it will alert you to which questions need to be answered. When you are completely finished and have submitted, a message saying "The current evaluation grade has been calculated below" will appear.

Ľ.	Deciaratio					
	I declare that rotation.	this clinical p	ractice assessr	ment, and the correspon	ling student self-assessment, has/will be discussed with the student prior to completion of the patient care	Required O Yes
l	Evaluation S	coro fumo				
L						
	Title:	Score	Weight	Adj. Score		
						Save Changes Submit

Before completing the midterm assessment, please review the student's **self-assessment**. This can be done by clicking "**Student Self Evaluations**" under **"Evaluations**" in the menu on the left. From there, you are able to select any student and view their self-assessment.

Preceptor Test University of Wat	terloo PREP		R: E A D I N E S S Return to Your Act	
₽ MY ACCOUNT		ULE C PROGRAM ACCESS	+ ÜLOGOUT	
e Student Self Evaluations				
Profile Information +				
Students	Rotation Dates	Rotation Types	Evaluations	
Test Student 2020	01/01/14	Region Preference PHARM 440		
Stacey TEST 2018 2018	01/03/18 - 04/24/18	Test Evaluations		
Stacey TEST 2018 2018	03/04/19 - 04/26/19	Patient Care Rotation - Institutional		
Stacey TEST 2018 2018	03/04/19 - 04/26/19	Elective PHARM 450 (do not sel	Student Self-Assessment 1: Midpoint - Patient Care Rotations Clinical Practice Assessment F Student Self-Assessment 2: Final - Patient Care Rotations Clinical Practice Assessment F	
	Student Self Students Test Student 2020 Stacey TEST 2018 2018 Stacey TEST 2018 2018 Stacey TEST 2018	Student Self Evaluations Students Rotation Dates Test Student 2018 01/01/14 Stacey TEST 2018 2018 01/03/18 - 04/24/18 Stacey TEST 2018 2018 03/04/19 - 04/26/19 Stacey TEST 2018 2018 03/04/19 - 04/26/19	Student Self Evaluations Students Rotation Dates Rotation Types Test Student 01/01/14 Region Preference 2020 01/01/14 Region Preference Stacey TEST 2018 01/03/18 - 04/24/18 Test Evaluations Stacey TEST 2018 03/04/19 - 04/26/19 Patient Care Rotation - Institutional 2018 Stacey TEST 2018 03/04/19 - 04/26/19 Elective	

Clicking on a student's midpoint evaluation will show how they ranked themselves on the same assessment rubric.

.1 Develops Patient Relationships				
A	В	c	D	E
Unable to form a professional relationship with patients: OR Adopts paternalistic or uncaring roles with patients; OR Places personal values ov patient's values.		develops and maintains	With minimal guidance, consistently and effectively develops and maintains professional, patient-centred relationships with patients.	Independently determines and develops the professional relationship appropriate for patients.
1.2 Conducts Patient Assessments				
1.2 Conducts Patient Assessments A	В	c	D	E

The "**M**" (Midpoint Complete) and "**F**" (Final Complete) symbols with the square around them refer to the stage (middle or end of the assessment, not necessarily the rotation) at which the assessment has been completed. The "Preceptor — Interprofessional Assessment" is the only assessment that will be completed midway through the assessment and at the end, hence there will be an "M" and "F" beside this tool. The rest will simply have an "F" beside them when they are complete.

8 week	4 450 (do not select) c Patient Care Rotation (Mar 4 - Apr 26, 2019) 19 - 04-26-19		
Student Ev	aluations		Midpoint Complete 💽 Final Complet
Student	Rotation Dates	Rotation Type	Evaluation
Stacey TEST 2018 2018	Winter 2018 01-03-18 - 04-24-18	Test Evaluations	Administration Rotation Evaluation Form
Stacey TEST 2018 2018	Winter 2018 01-03-18 - 04-24-18	Test Evaluations	Score Label Evaluation TEST
Stacey TEST 2018 2018	Winter 2018 01-03-18 - 04-24-18	Test Evaluations	Teaching Rotation Evaluation Form
Stacey TEST 2018 2018	8 Week Patient Care Rotation (Mar 5 - Apr 27, 2018) 03-05-18 - 04-27-18	Patient Care Rotation - Institutional	Assessment 3: Community of Practice (CoP) Assignment Assessment
Stacey TEST 2018 2018	8 week Patient Care Rotation (Mar 4 - Apr 26, 2019) 03-04-19 - 04-26-19	Patient Care Rotation - Institutional	Assessment 1: Midpoint - Patient Care Rotations Clinical Practice Assessment
Stacey TEST 2018 2018	8 week Patient Care Rotation (Mar 4 - Apr 26, 2019) 03-04-19 - 04-26-19	Patient Care Rotation - Institutional	Assessment 2: Final - Patient Care Rotations Clinical Practice Assessment
Stacey TEST 2018 2018	8 week Patient Care Rotation (Mar 4 - Apr 26, 2019) 03-04-19 - 04-26-19	Patient Care Rotation - Institutional	Assessment 3: Community of Practice (CoP) Assignment Assessment
Stacey TEST 2018 2018	8 week Patient Care Rotation (Mar 4 - Apr 26, 2019) 03-04-19 - 04-26-19	Patient Care Rotation - Institutional	Preceptor feedback: Patient Care Rotations
Stacey TEST 2018	8 week Patient Care Rotation (Mar 4 - Apr 26, 2019)	Elective BHARM 450 (do not select)	Assessment 1: Midpoint - Patient Care Rotations Clinical Practice Assessment 📕

3.2 Assessment 3: Community of Practice Assignment

Student Ev	Midpoint Complete 🛛 🗗 Final Compl		
Student	Rotation Dates	Rotation Type	Evaluation
Stacey TEST 2018 2018	Winter 2018 01-03-18 - 04-24-18	Test Evaluations	Administration Rotation Evaluation Form
Stacey TEST 2018 2018	Winter 2018 01-03-18 - 04-24-18	Test Evaluations	Score Label Evaluation TEST
Stacey TEST 2018 2018	Winter 2018 01-03-18 - 04-24-18	Test Evaluations	Teaching Rotation Evaluation Form
Stacey TEST 2018 2018	8 Week Patient Care Rotation (Mar 5 - Apr 27, 2018) 03-05-18 - 04-27-18	Patient Care Rotation - Institutional	Assessment 3: Community of Practice (CoP) Assignment Assessment F
Stacey TEST 2018 2018	8 week Patient Care Rotation (Mar 4 - Apr 26, 2019) 03-04-19 - 04-26-19	Patient Care Rotation - Institutional	Assessment 1: Midpoint - Patient Care Rotations Clinical Practice Assessment

The **Project/Activity Description (question 1)** can be filled out by either the student or the preceptor. The **description of how this activity meets the needs of the CoP (question 2)** must be filled out by the student, either directly in the comment box or the preceptor can "cut and paste" from the student's CoP Assignment self- assessment. The remainder of the assessment is about the content and impact of the project / activity to the CoP and / or audience using the rankings "Unsatisfactory," "Developing," "Good" and "Excellent." Please note that if the audience and the CoP are the same group, the same ranking can be provided.

Opening Assessment 3 - Community of Practice Assignment Assessment

University of Waterloo PREP

Student: Stacey TEST 2018 Preceptor: Preceptor Test Site:

Date: 8 week Patient Care Rotation (Mar 4 - Apr 26, 2019) (03/04/19 - 04/26/19) Type: Patient Care Rotation - Institutional

Assessment 3: Community of Practice (CoP) Assignment Assessment

Project/Activity title (or topic)

Comments : "Comment Required

Enter comments

Briefly describe how this activity meets the needs of your CoP - i.e., how did the student's activity fill a gap in knowledge or practice within your CoP?

Comments : "Comment Required

Enter comments

Audience Accuracy of content				Required C Excellent
Unsatisfactory	Developing	Good	Excellent	○ Good ○ Developir
Content is inaccurate, inappropriate or not informative	Some aspects of the content are inaccurate, inappropriate or not informative	Content is accurate and appropriate for the intended audience	Content is accurate, appropriate and informative	O Unsatisfa
Significant guidance was required to complete the assignment	Significant guidance was required to complete the assignment	Some guidance was required to complete the assignment	Minimal guidance was needed	

Comment Required if a rating of "Unsatisfactory" or "Developing" given.

Question Comments :

Enter comments

Save Cha

ng

ctory

3.3 Assessment 5: Interprofessional Evaluator — Interprofessional Assessment

Student Evaluations

Midpoint Complete Final Complete

Student	Rotation Dates	Rotation Type	Evaluation
	8 week Patient Care Rotation (Apr 27 - June 19, 2020) 04-27-20 - 06-19-20	Patient Care Rotation - Primary Care PHARM 430	Assessment 1: Midpoint - Patient Care Rotations Clinical Practice Assessment F
	8 week Patient Care Rotation (Apr 27 - June 19, 2020) 04-27-20 - 06-19-20	Patient Care Rotation - Primary Care PHARM 430	Assessment 2: Final - Patient Care Rotations Clinical Practice Assessment 📳
	8 week Patient Care Rotation (Apr 27 - June 19, 2020) 04-27-20 - 06-19-20	Patient Care Rotation - Primary Care PHARM 430	Assessment 3: Community of Practice (CoP) Assignment Assessment F
	8 week Patient Care Rotation (Apr 27 - June 19, 2020) 04-27-20 - 06-19-20	Patient Care Rotation - Primary Care	Assessment 4: Interprofessional Evaluator - Interprofessional Assessment
	8 week Patient Care Rotation (Apr 27 - June 19, 2020) 04-27-20 - 06-19-20	Patient Care Rotation - Primary Care PHARM 430	Preceptor feedback: Patient Care Rotations

This assessment is to be completed by week 8 of the rotation by another healthcare professional that interacts (in-person, by phone, or electronically) with the student in the provision of care. It is also to assess the student on his or her interaction with other healthcare professionals. It is advised that the preceptor print a copy for the interprofessional evaluator to complete manually. After completion, the preceptor can then enter it into CORE ELMS on behalf of the interprofessional evaluator.

Opening Assessment 5 — Interprofessional Assessment:

Assessment 4: Interprofessional Evaluator - Interprofessional Assessment	
How to apply scoring	
Instructions for completing this assessment:	
 The preceptor should print/e-mail a copy of the assessment and have it completed by a member of another profession (e.g., physician, nurse, dietician, PT/OT, etc.) who has had an opportunity to collaborat with the student in the provision of care. The assessor will rate the student based on his or her observations of student performance based on the Canadian Interprofessional Health Collaborative (CIHC) competency framework. The assessor should refer to the IPE Snapshot (page 3) (link will open in the same tab) for guidance with respect to the student's experience and program expectations regarding Interprofessional Education Once complete, this assessment should be discussed with the student and returned to the student's preceptor (CORE ELMS). Preceptor - please input the interprofessional assession and the interprofessional assessment should be discussed with the student and returned to the student's preceptor (CORE ELMS). 	۱.
The assessor is to assign a rating for each competency. If a rating of "does not meet expectations" or "exceeds expectations" is given for any competency, a comment is required.	
Competency	
Interprofessional Communication Pharmacy student is able to communicate with practitioners from a different profession in a collaborative, responsive, and responsible manner. Comment Required if a rating of "does not meet expectations" or "exceeds expectations" is given Question Comments :	Required Exceeds Expectations Meets Expectations Does Not Meet Expectations
Enter comments	
Collaborative Leadership Pharmacy student is able to understand and apply leadership principles that support a collaborative practice model. Comment Required if a rating of "does not meet expectations" or "exceeds expectations" is given	Required Exceeds Expectations Meets Expectations Does Not Meet Expectations

3.4 Preceptor feedback: Patient Care Rotations

This survey is to be completed at the end of each rotation and is used to provide feedback for assurance purposes.

Student Evaluations

Midpoint Complete F Final (

Student	Rotation Dates	Rotation Type	Evaluation
	8 week Patient Care Rotation (June 21- Aug 16, 2021) 06-21-21 - 08-16-21	Patient Care Rotation - Institutional PHARM 440	Assessment 1: Midpoint - Patient Care Rotations Clinical Practice Assess
	8 week Patient Care Rotation (June 21- Aug 16, 2021) 06-21-21 - 08-16-21	Patient Care Rotation - Institutional PHARM 440	Assessment 2: Final - Patient Care Rotations Clinical Practice Assessment
	8 week Patient Care Rotation (June 21- Aug 16, 2021) 06-21-21 - 08-16-21	Patient Care Rotation - Institutional PHARM 440	Assessment 3: Community of Practice (CoP) Assignment Assessment
	8 week Patient Care Rotation (June 21- Aug 16, 2021) 06-21-21 - 08-16-21	Patient Care Rotation - Institutional PHARM 440	Assessment 4: Interprofessional Evaluator - Interprofessional Assessment
	8 week Patient Care Rotation (June 21- Aug 16, 2021) 06-21-21 - 08-16-21	Patient Care Rotation - Institution PHARM 440	Preceptor feedback: Patient Care Rotations

Opening Preceptor feedback: Patient Care Rotations:

Preceptor feedback: Patient Care Rotations	
Preceptor Feedback	
The preceptor orientation workshop delivered by my Regional Clinical Coordinator (RCC) helped me gain a greater understanding of the assessment tools and student scope of practice.	 Strongly Agree Agree Neutral Disagree Strongly Disagree
The format of the Regional Clinical Coordinator lead / hosted preceptor orientation workshop was appropriate.	 Strongly Agree Agree Neutral Disagree Strongly Disagree
The online pre-workshop modules were helpful in preparation for the live preceptor orientation workshop.	 Strongly Agree Agree Neutral Disagree Strongly Disagree
The Preceptor Resources website was easy to follow.	 Strongly Agree Agree Neutral Disagree Strongly Disagree