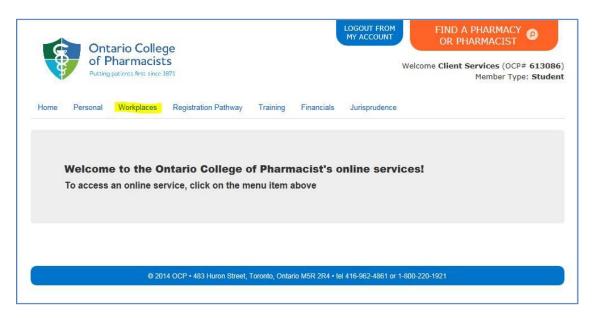
NEW – REPORTING WORK PLACEMENT TO ONTARIO COLLEGE OF PHARMACISTS

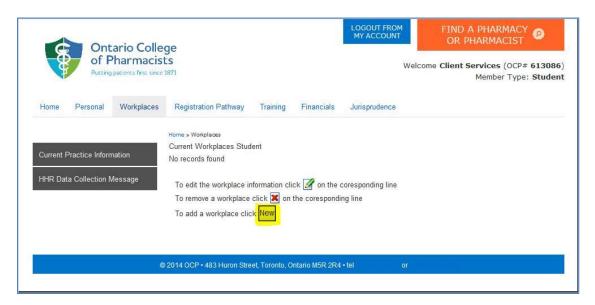
The College recently updated the online services available to Students to include the ability to add a workplace. The *Notice of Pharmacy Work Placement* form previously used to report a place of practice to the College is no longer required and has been removed from our website.

To add a workplace, Students must login to their account at www.ocpinfo.com and follow the instructions listed below:

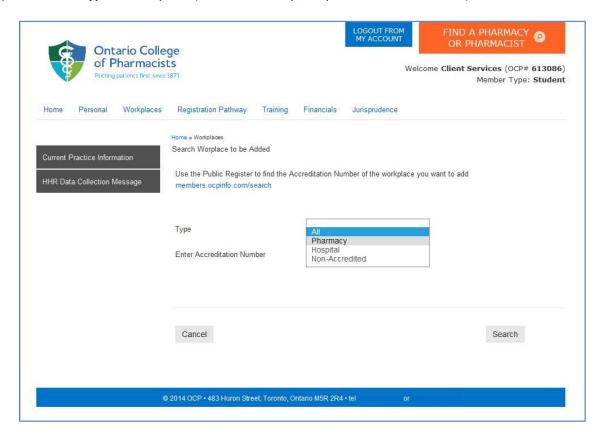
1) Select Workplaces from the main menu options:



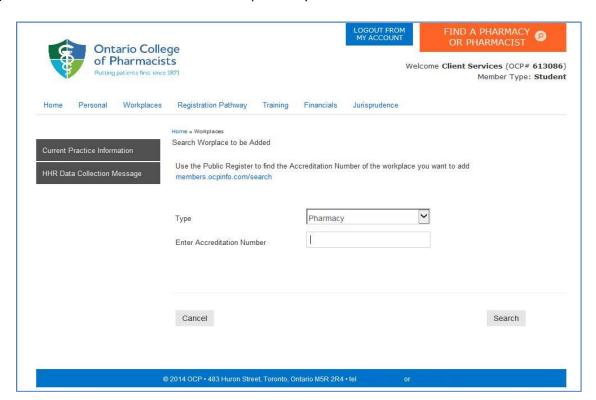
2) Click **New** to add a workplace:



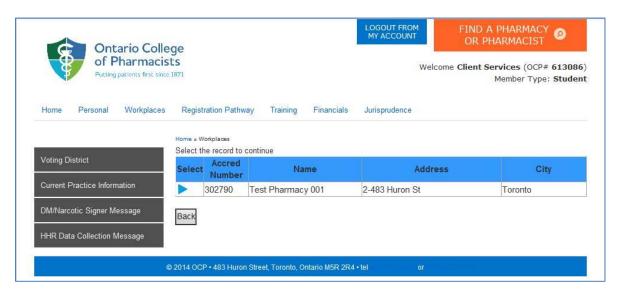
3) Select the **Type** of workplace (either Pharmacy, Hospital or Non-Accredited):



4) Enter the Accreditation Number of the pharmacy and click Search:



5) Click blue arrow to select the workplace:



6) Click **Save** to add the workplace. Students are <u>not</u> required to declare a workplace as their Primary Practice Site, or select Average Hours worked per week or Employment Category:

